

Incorporating the 1st

Spoon INTERNATIONAL CONFERENCE Simulation Process & Data Management

## **SDM for Systems Simulation**

Challenges and Solution Approach for Process and Data Management

Dr. Günter Staub, PDTec AG

#### © Copyright 2013 by PDTec AG. All Rights reserved.

The information contained in this publication is owned by PDTec. The reproduction and distribution of this publication or parts thereof, for any purpose in any form whatsoever without the explicit written permission of PDTec is not permitted. These materials are subject to change without notice.



## Contents

- Motivation
- Solution Concept: SDM for Systems Simulation
- Ongoing and next steps, Summary

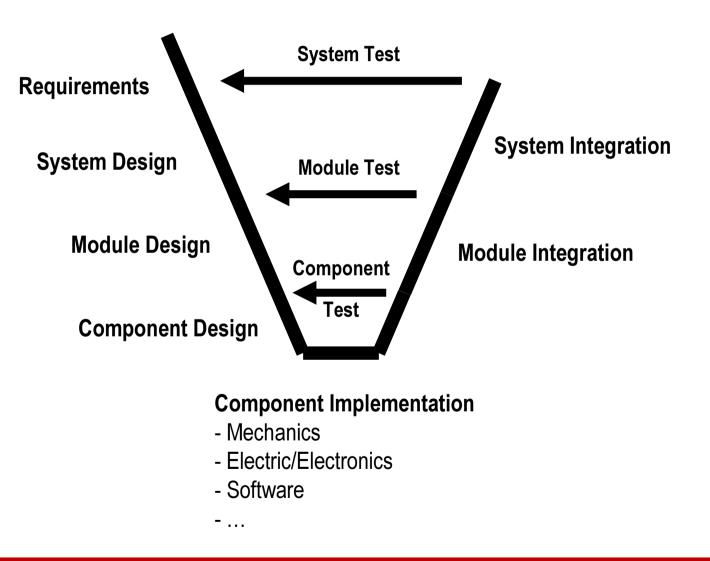


## Systems Simulation & Systems Engineering

- Systems Simulation is an integral part of Systems Engineering
- Systems Engineering
  - ... is an *interdisciplinary approach* and means to enable the realization of successful products
  - — ... focuses on defining *customer needs* and required functionality <u>early in the development process</u> while considering the all aspects of the problem to be solved
  - ... considers both the business and the technical needs of the customers with the goal of *providing a quality product* that meets the user needs

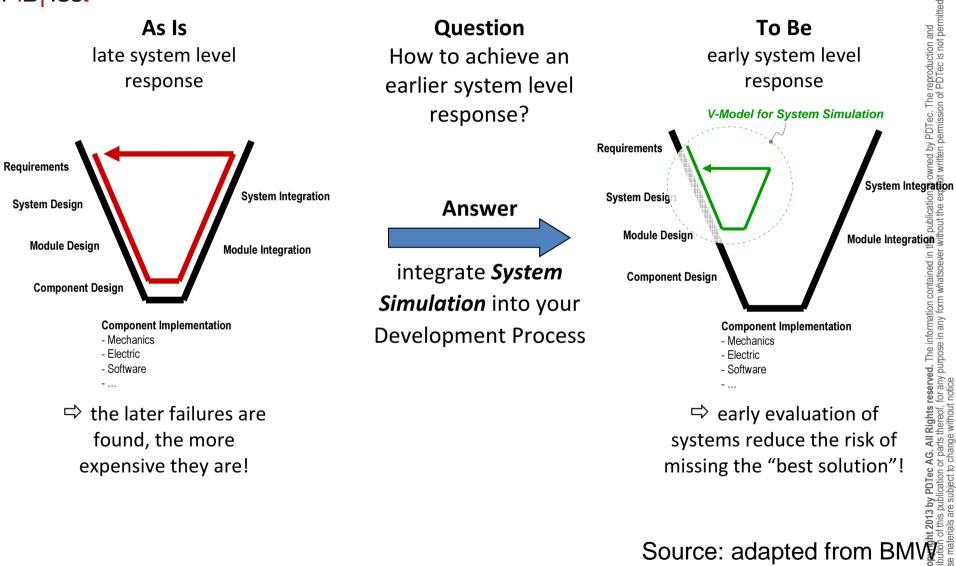


### V-Model for Systems Engineering



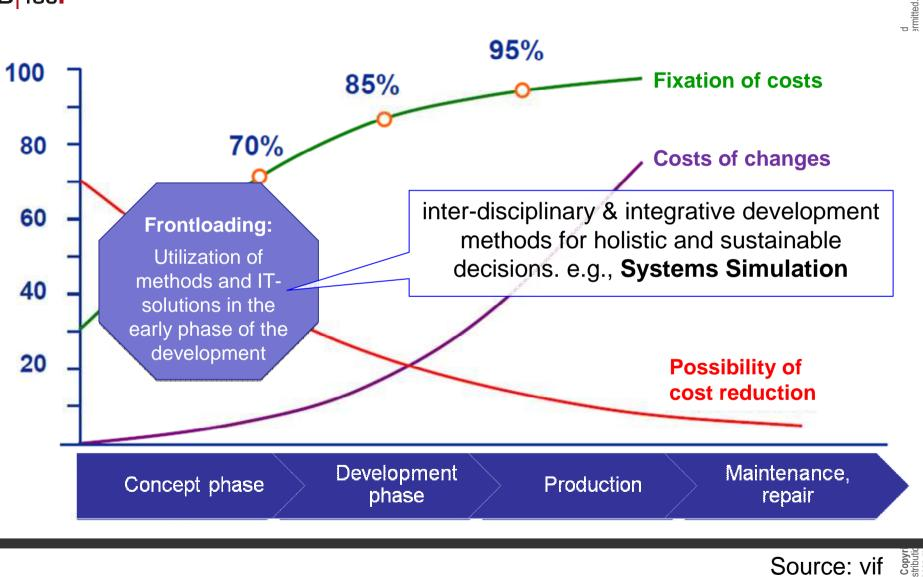


## Motivation for Systems Simulation (1)



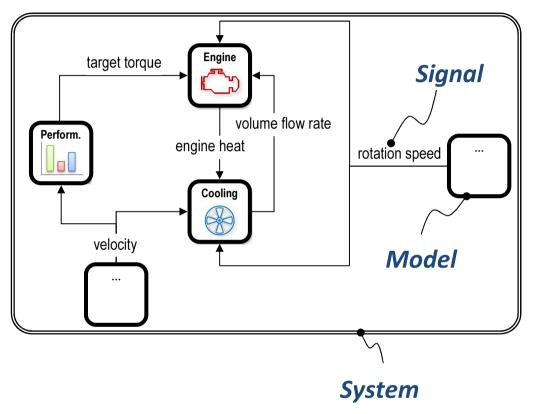


## Motivation for Systems Simulation (2)





### Example of a System

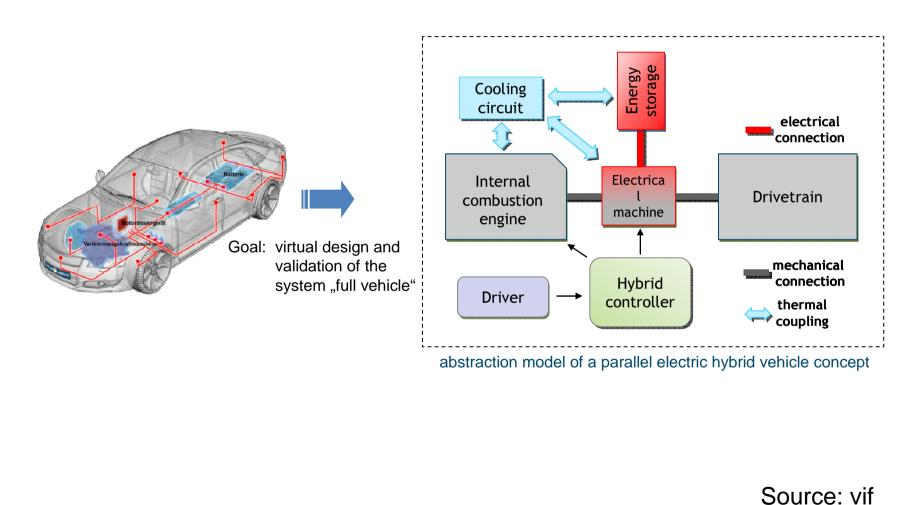


- A System represents an abstraction model of e.g. a car or sub-systems of it
- it consists of a set of models that are connected by input and output signals
- It supports the reasoning about its behavior by determining the behavior of its components (models) and their interactions
- A Model represent a function that delivers output signals based on its input signals and its internal behavior

Source: adapted from VW



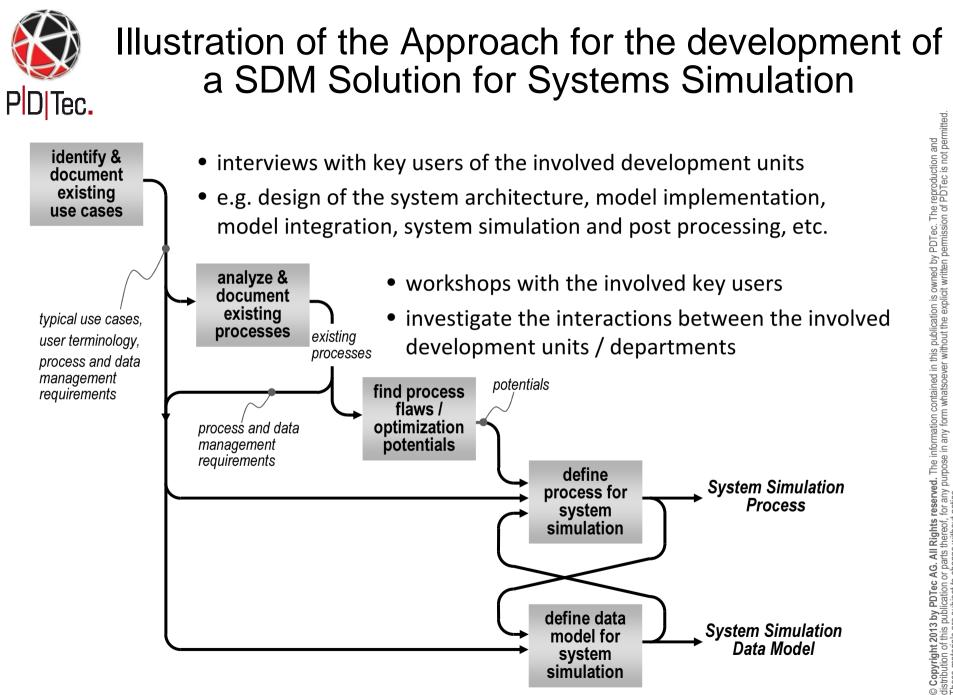
### Example of a System (Parallel Electric Hybrid Vehicle)





## Contents

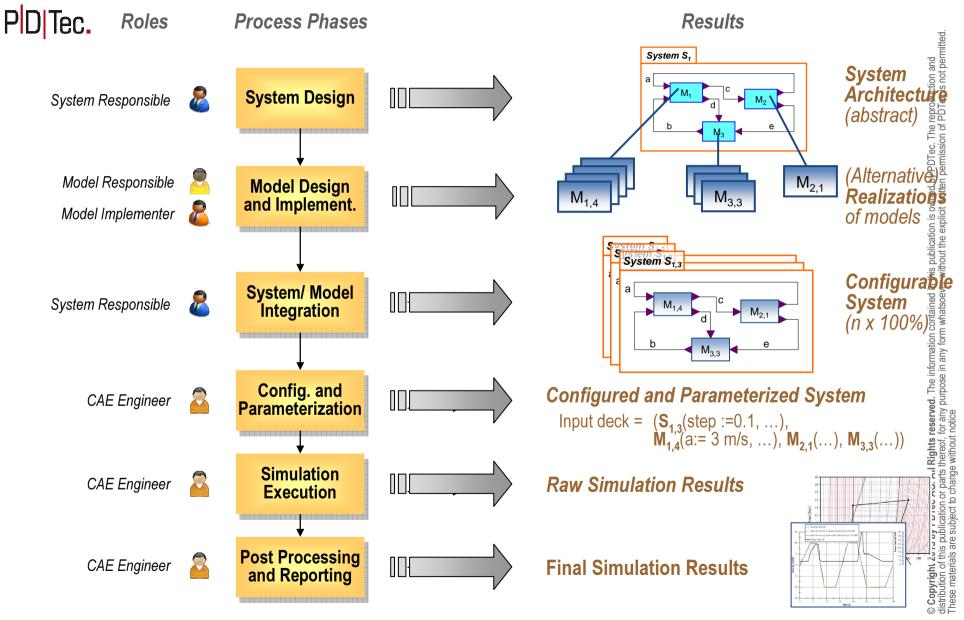
- Motivation
- SDM for Systems Simulation
  - Approach for the development of a SDM Solution
  - Challenges / Overall Requirements
  - Results
    - Reference Process for Systems Simulation
    - Resulting Requirements for SDM for Systems Simulation
    - Data Model for Systems Simulation
    - SDM Solution for Systems Simulation
- Ongoing and next steps, Summary





- A SDM solution should support the whole process of system simulation
  - system design, model design, model implementation, system integration, job submit & monitoring, post processing and reporting
- Multiple development units shall use the SDM solution in order to manage their models and their simulations
  - independently as well as in a collaborative way
  - different processes and different tools
- A SDM solution should support all kinds of simulations
  - one simulation model, one solver (classical simulation)
  - multiple homogenous simulation models, one solver
  - multiple simulation models, multiple solvers (co-simulation)

### Reference Process for Systems Simulation incl. Roles and Results of each Phase





# Resulting Requirements for the SDM Data Model (1)

- from System Design Phase
  - representation of systems and their decomposition
  - models as components of systems
  - might be occurrences of models within a library
  - connection of models by input and output signals
  - versioning of systems and models
  - representation of the lifecycle of systems and models
  - release status / workflows for systems
  - associated car project
  - milestone within the PEP
  - creator and approval information



# Resulting Requirements for the SDM Data Model (2)

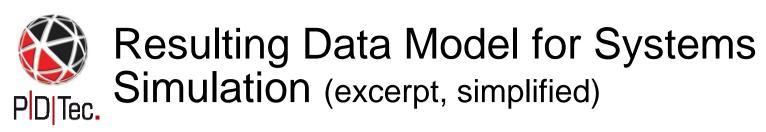
- from Model Design and Implementation Phase
  - representation of models
  - functions as components of models
  - model components are occurrences of functions within a library
  - versioning of models and functions
  - functions are connected by input and output signals
  - discipline (e.g. thermal management, electrical system, driving performance & consumption)
  - model granularity and scope of validity
  - creator and approval information

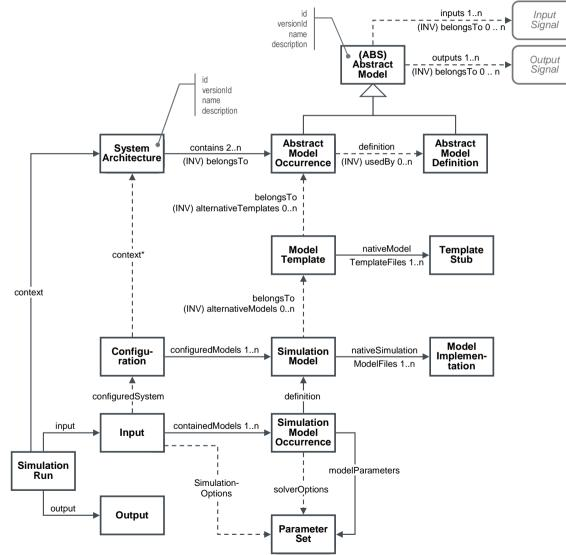
reproduction and PDTec is not permitted



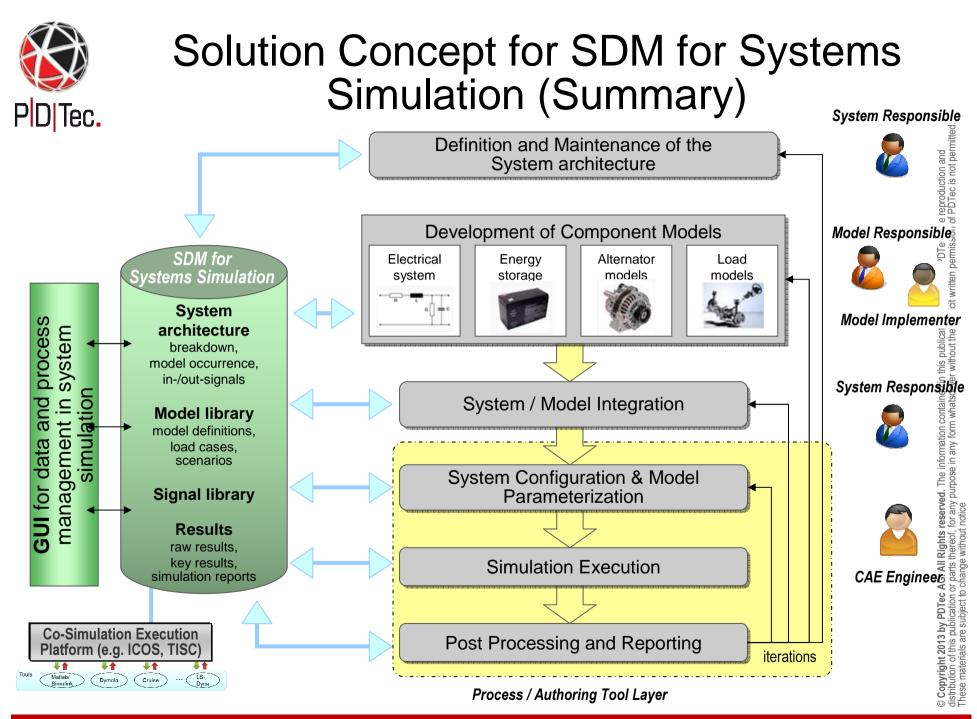
# Resulting Requirements for the SDM Data Model (3)

- from other phases
  - representation of configuration information (expressions)
  - parameter sets and their association to simulation models
  - job submit and monitoring
  - storage of raw / key results and simulation reports
  - ...
- other requirements
  - audit-trail and traceability
  - integration of modeling tools and external partners
  - discipline specific views
  - filtering & search mechanisms





this publication is owned by PDTec. The reproduction and without the explicit written permission of PDTec is not permitted. © Copyright 2013 by PDTec AG. All Rights reserved. The information contained in t distribution of this publication or parts thereof, for any purpose in any form whatsoever These materials are subject to change without notice





## Contents

- Motivation
- SDM for Systems Simulation
- Ongoing and next steps, Summary



## Ongoing and Next steps

- Demonstrator based on PDTec's SimData Manager
  - Mapping of the resulting data model to the SimData Manager data model
    - some extensions of the data model were required
    - CAD/PDM data is not needed for Systems Simulation!
  - existing generic functionality is used to allow a basic way of working
- Extend the demonstrator to a fully functional prototype
  - e.g. deeper integration of the tool chain (Dymola, Simulink, Kuli, Adams, SimXpert, ...)
  - authoring tool for the development and maintenance of the System Architecture
  - add convenience functionality
- Validation of the prototype in a pilot project



## Summary

 A more holistic approach in the development of mechatronic systems, e.g. cars, is necessary

- Systems Engineering and Systems Simulation

- Simulation process and data management is one important ingredient for an optimal IT-support within a systems engineering based development process
  - in addition: for ISO 26262 ("Road vehicles Functional safety") compliance a SDM system for system simulation is required
- Within a project with an automotive OEM, the solution concept (reference process, data model, architecture, etc) was elaborated



## PD Tec.

## Thank you for your attention





NAFEMS World Congress 2013 – Salzburg, Austria June 9-12 2013



-ờ

 $\square$ 

63